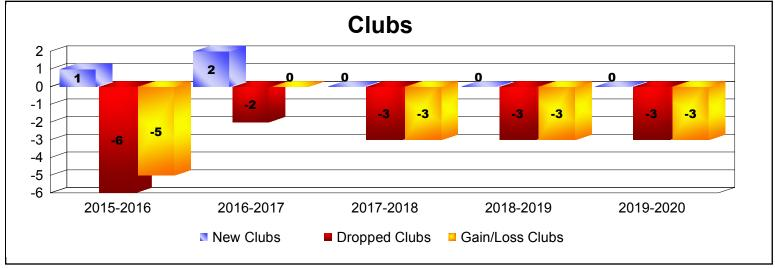
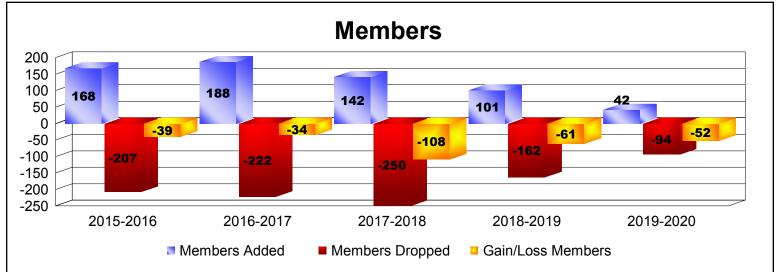
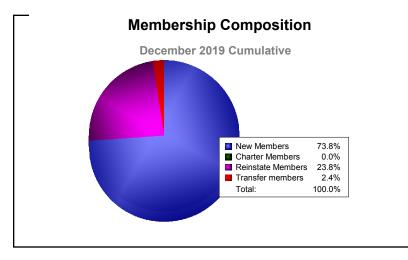
District 30 S

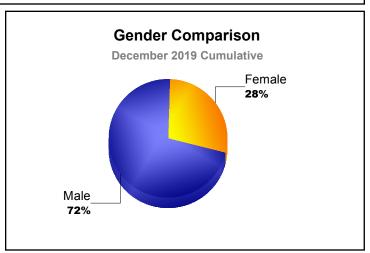
As of December 2019 Cumulative

Year	New Clubs	Dropped Clubs	Gain/ Loss Clubs	New Members	Charter Members	Reinstate Members	Transfer Members	Total Member Added	Total Members Dropped	Gain/ Loss Members
2015-2016	1	-6	-5	117	32	15	4	168	-207	-39
2016-2017	2	-2	0	104	60	18	6	188	-222	-34
2017-2018	0	-3	-3	130	5	4	3	142	-250	-108
2018-2019	0	-3	-3	68	8	23	2	101	-162	-61
2019-2020	0	-3	-3	31	0	10	1	42	-94	-52
Average	1	-3	-3	90	21	14	3	128	-187	-59









MBR0065 Page 1 of 1 1/6/2020 4:33:56AM